

PUERTO RICO

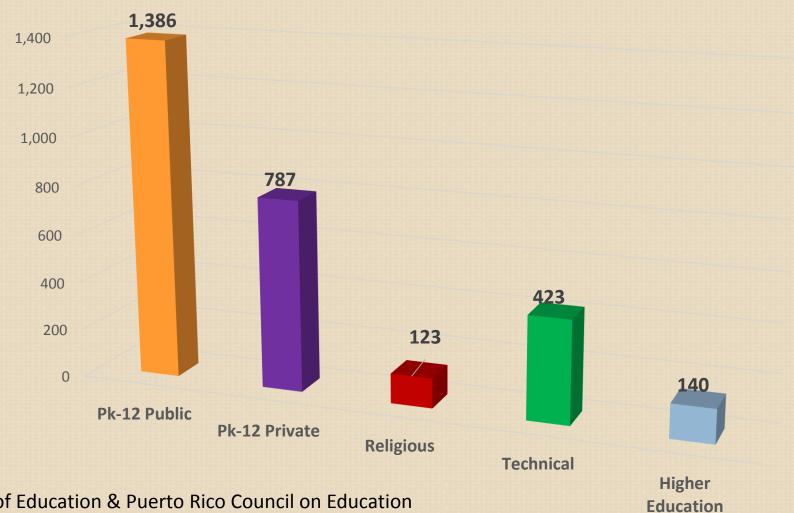
SNAPSHOT OF THE POSTSECONDARY SECTOR

By Jaime Calderón Soto, PhD. Área de Evaluación, Planificación, Estadísticas e Investigación Puerto Rico Council on Education

> January 2015

Puerto Rico: Academic Institutions. All levels. January, 2015

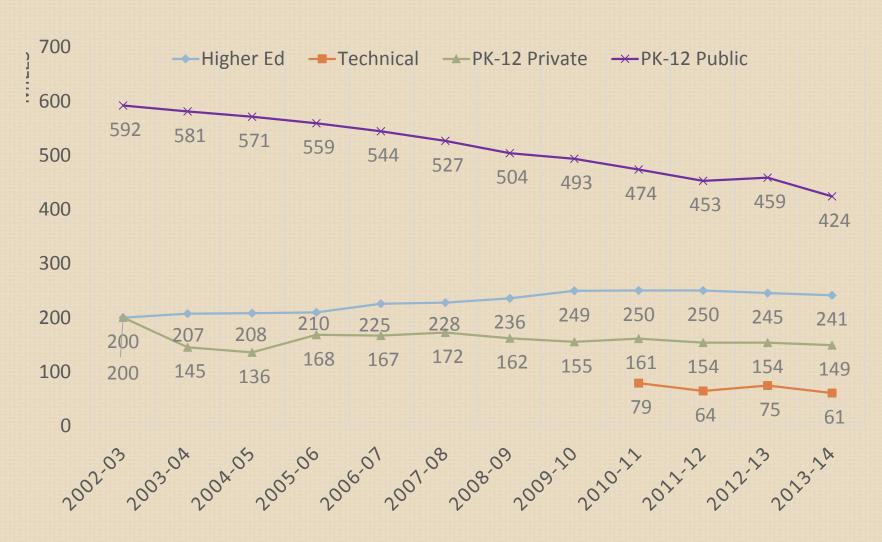




Source: Dept. of Education & Puerto Rico Council on Education

Puerto Rico: Enrollment by Academic Level. Academic Years 2002-2013





Public Pk-12 lost 154 thousand students.

Private PK-12 lost 51 thousand students.

Between both, the lost was more that 205 thousand students.

HEI lost about 10 thousand students in the last 2 years.

Sources: Puerto Rico Council on Education & Departament of Education of Puerto Rico

Puerto Rico: Enrollment in Higher Education Institutions by Sector. Academic Years 2001-2013





Puerto Rico: Description of Higher Education Institutions. January, 2015

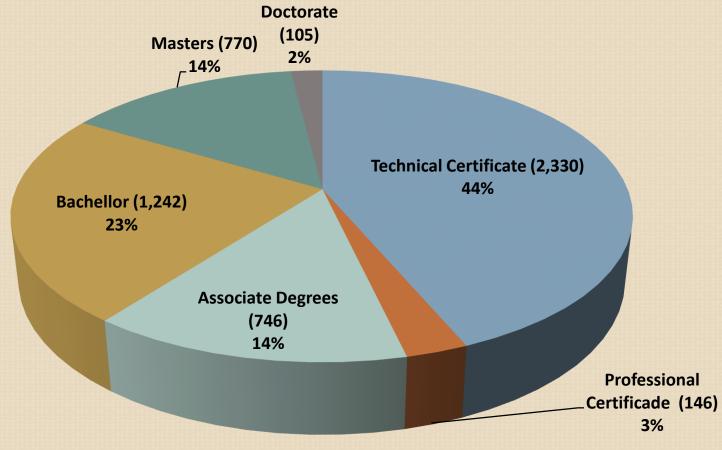


CHARACTERISTIC	COUNT
Higher Education Institutions	54
Academic units	140
Public sector	5
Private sector	49
Non for profit	38
For profit	16
Local	47
No Local	7
Waiting for authorization	5

Source: Puerto Rico Council on Education

Puerto Rico: Academic Offerings in Postsecondary Education by Degree. May 2014

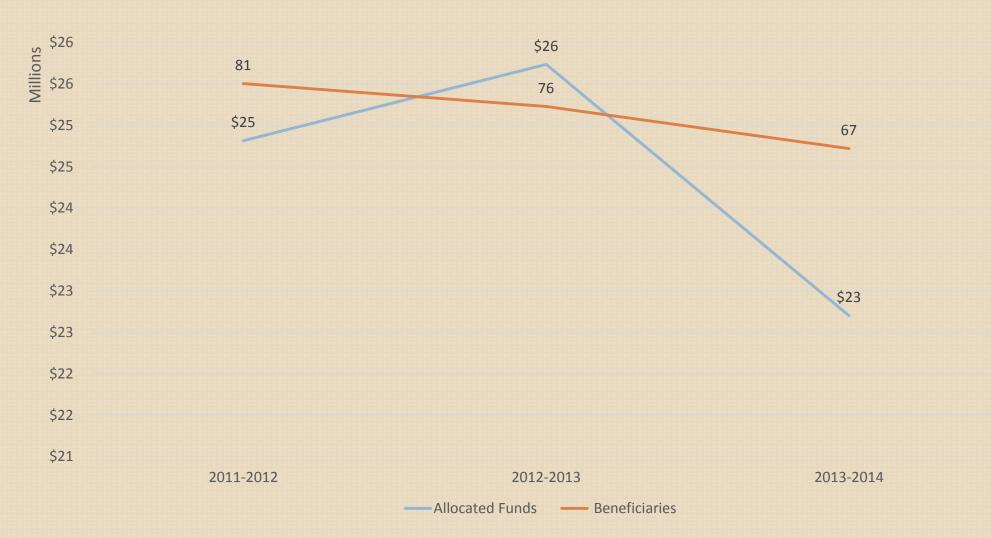




Total: 5,339

Source: Puerto Rico Council on Education

Puerto Rico's Scholarship Funds for Postsecondary Education. Academic Years 2011-2013



Puerto Rico: Average Federal Pell Grant per Student. Academic Years 2000-2012





Puerto Rico: Descriptive Statistics for Cost of Attendance to 4-year Higher Education Institutions. Academic Year 2013-2014.



Statistic	stu	sident dent living campus	Non-resident student living on campus		Resident student living off campus (no family)		Non-resident student living off campus (no family)		Resident student living off campus (family)		Non-resident student living off campus (family)	
Mean	\$	15,109	\$	15,446	\$	15,621	\$	16,202	\$	9,889	\$	10,470
Standard Dev.	\$	1,844	\$	1,813	\$	4,142	\$	4,274	\$	2,743	\$	2,862
Median	\$	14,627	\$	15,433	\$	15,139	\$	17,011	\$	9,879	\$	10,403
Minimum	\$	13,150	\$	13,150	\$	5,655	\$	5,655	\$	3,655	\$	3,655
Maximum	\$	18,398	\$	18,398	\$	28,285	\$	28,285	\$	22,442	\$	22,442



Visit us for more information:

www.ce.pr.gov